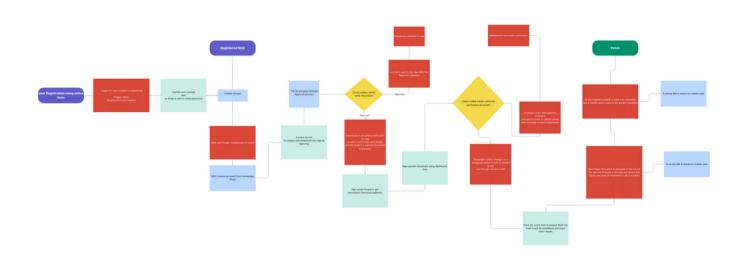
Connecting Communities for a Cleaner Tomorrow: Cloud Crafters

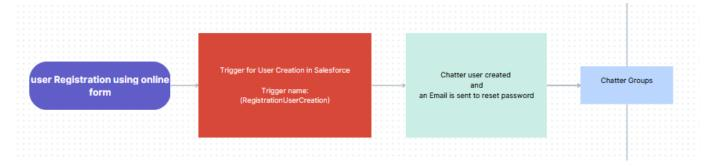
In an era where urbanization and environmental challenges are on the rise, the need for collective efforts to create cleaner and healthier cities has become more critical than ever. [Your App Name], a revolutionary application, emerges as a powerful tool designed to unite Non-Governmental Organizations (NGOs) and individuals on a shared mission — the transformation and rejuvenation of our urban spaces.

Cloud Crafters serves as a bridge, connecting NGOs dedicated to environmental causes with individuals who are eager to contribute their time and efforts towards making a positive impact in their communities. The application leverages cutting-edge technology to streamline and facilitate the process of organizing and participating in city cleaning initiatives.

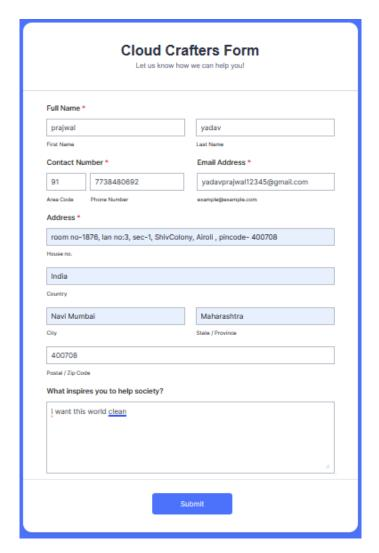
Certainly! Sharing the flow of your app involves providing a step-by-step guide or narrative that outlines how users will navigate and interact with the key features of your application. Here's an example flow document for your Cloud Crafter app:



1. Registration and Onboarding:



Online registration form:



Get A Email to Set your password:

Finish resetting your Salesforce password > Inbox x







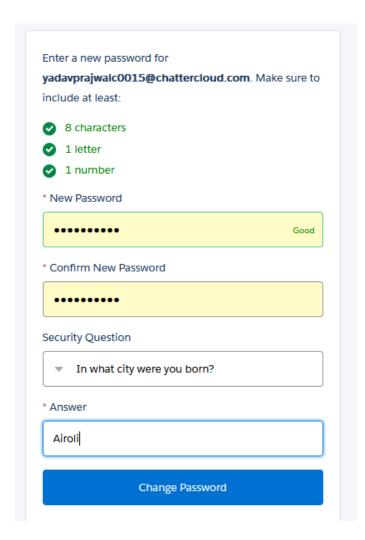
support@salesforce.com <support@salesforce.com> to me -

8:26 PM (0 minutes ago)

Your Salesforce administrator recently reset the password for the username yadavprajwalc0015@chattercloud.com. To finish resetting your password, go to the following link. This link expires in 24 hours.

https://cloudcrafters3-dev-ed.develop.my.salesforce.com/_nc_external/identity/ui/login/AdminNewUserPasswordInterstitial? c=Bldq3MxfxpEzb07Nmn4RwbnHC_1HL5uAasNga2rtHNXSYWyfAgrfcCUQt3lHXd2xAFv2eZGinpXp78ROIW1.msKB EhoXekFTyY1JBHnu0WAMyneTlKrhAwcBJbve1dYsBcwy8kTEofjEt6lSp6MqMokFomQKbT8wS1tAKUBB8.o1M3yhwA z2pmBE1HLrR9RfFw971Ge0ADYpT2s4ve7TiQD0ERevwQ%3D%3D

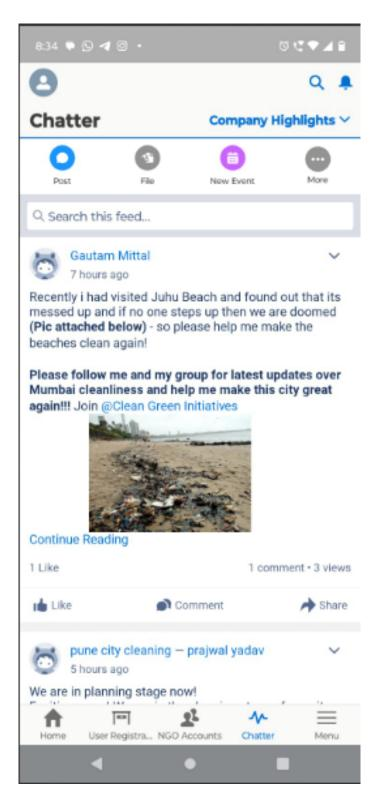
If you didn't ask for your password to be reset, contact your Salesforce administrator: yadavprajwal12345@gmail.com.



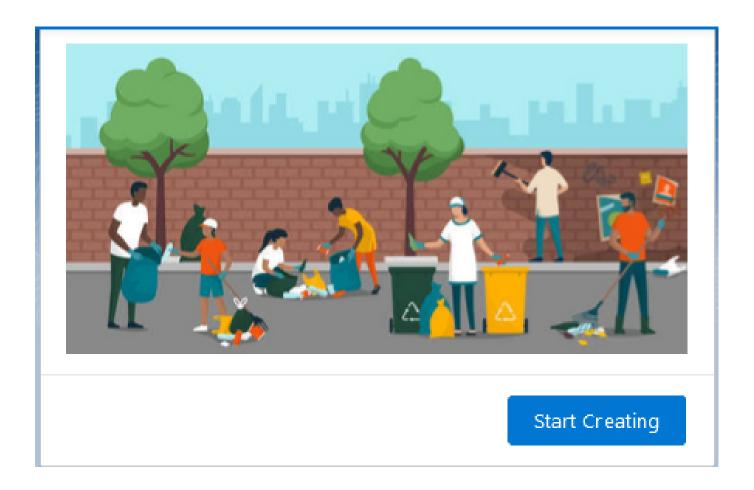
A trigger is working in back end to create a user in salesforce trigger name: RegistrationUserCreation

```
M 🗷 NGO_Account_c@8:30 PM 🕮 Group@8:30 PM 🗷 CollaborationGroup@8:30 PM 🗷 CollaborationGroup@8:30 PM 🗷 CollaborationGroup@8:30 PM 🗷 CollaborationGroup@8:30 PM 🗷 RepresentationGroup@8:30 PM 🗷 RepresentationGroup@8:30 PM 🗷 CollaborationGroup@8:30 PM 🗷 RepresentationGroup@8:30 PM 🗷 CollaborationGroup@8:30 PM 🗷 RepresentationGroup@8:30 PM 🛣 RepresentationGroup@8:30 PM Representatio
Code Coverage: None ▼ API Version: 59 ▼
1 * trigger RegistrationUserCreation on User_Registration_c (after insert) {
                                    List <User> newUsers = new List<User>();
4
                                       Profile pf= [Select Id from profile where Name='Chatter Free User'];
5
                                       for(User_Registration__c c : Trigger.NEW){
                                          string username = c.Last_Name__c +c.First_Name__c+ c.Name +'@chattercloud.com';
3
                                                   User userInsert= new User();
9
10
                                                                         userInsert.FirstName = c.First_Name__c;
                                                                        userInsert.LastName =c.Last_Name__c;
11
L2
                                                                         userInsert.Email=c.Email__c;
L3
                                                                         userInsert.Username = username;
L4
                                                                         userInsert.ProfileId = pf.Id;
L5
                                                                         userInsert.Alias=c.Name;
L6
                                                                         userInsert.EmailEncodingKey='UTF-8';
L7
                                                                         userInsert.TimeZoneSidKey='GMT';
                                                                         userInsert.LocaleSidKey = 'en_US';
18
L9
                                                                         userInsert.LanguageLocaleKey='en_US';
20
                                                                         userInsert.City=c.City__c;
21
                                                                         userInsert.State=c.State__c;
22
                                                                         userInsert.Countrv=c.Countrv c:
```

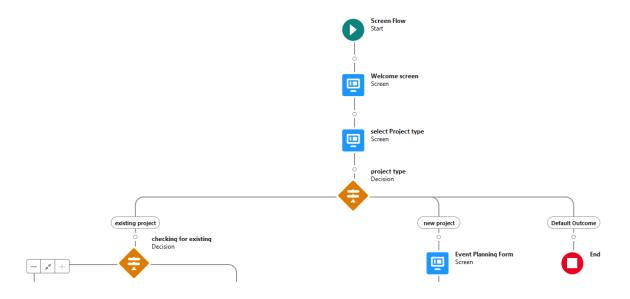
User View of App After Log-In

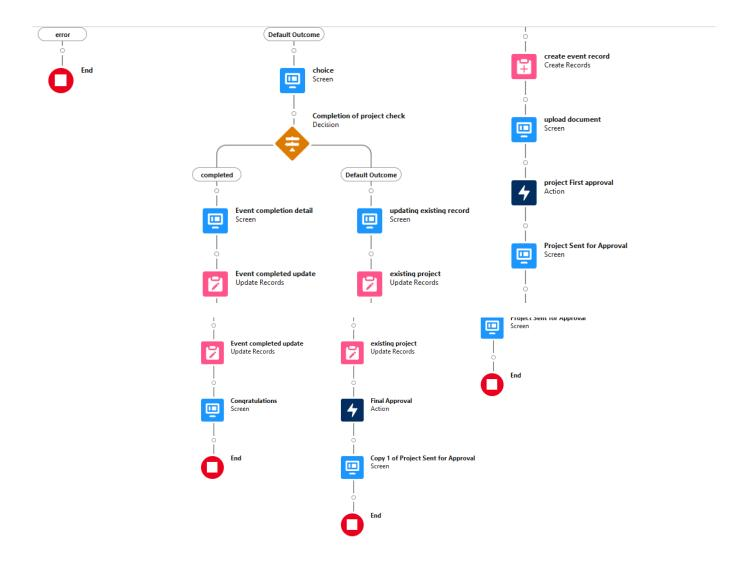


User Posts a City-Cleaning Event to gather other interested people and NGO NGO can join this groups and create a Event from ther Dashboard



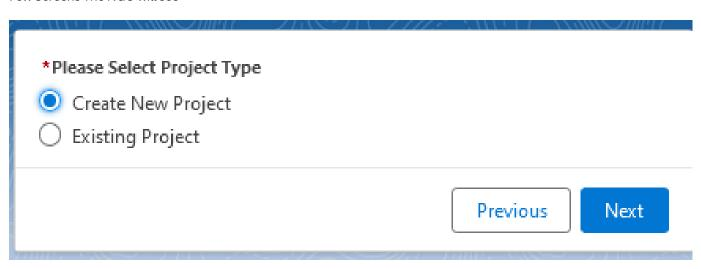
This is a screen flow which is used by NGO to Create a project present on dashboard

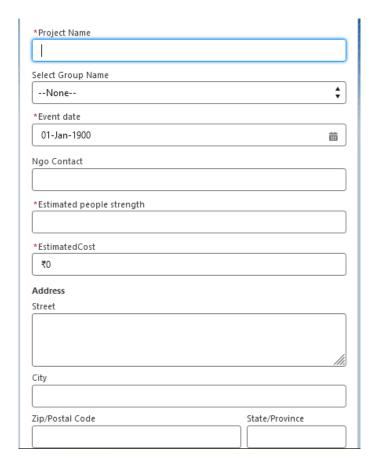




This Flow holds all the logic for event Process

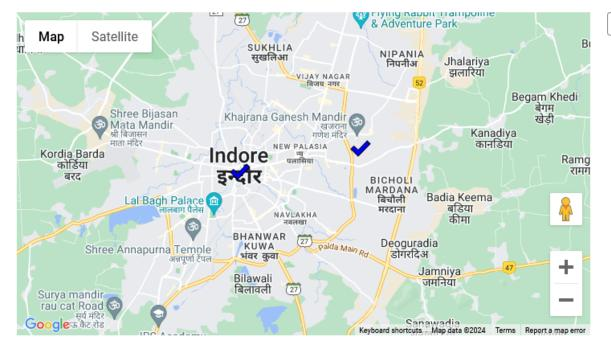
Few Screens The NGO will see





Once the NGO fills the Event Data Record is sent for approval to our admin groups

If the Event is Pending for Approval NGO will get to see the status as planing on the dashboard map





Hi,

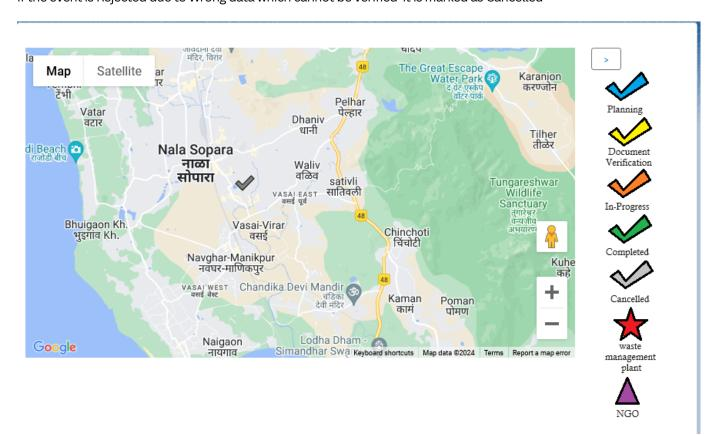
Project "Project Avni" is sent for approval.

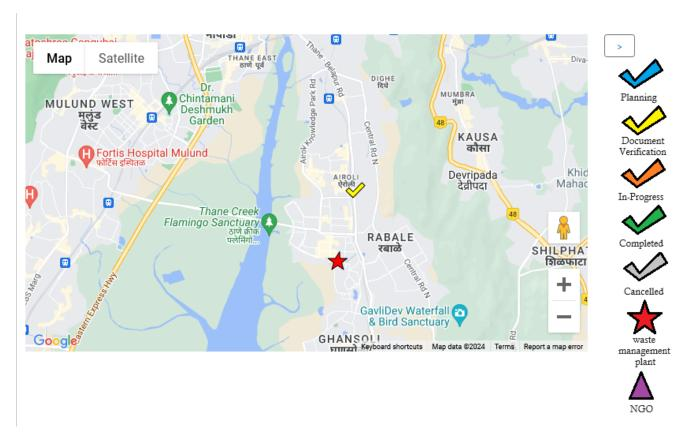
Thanks and Regards, prajwal yadav

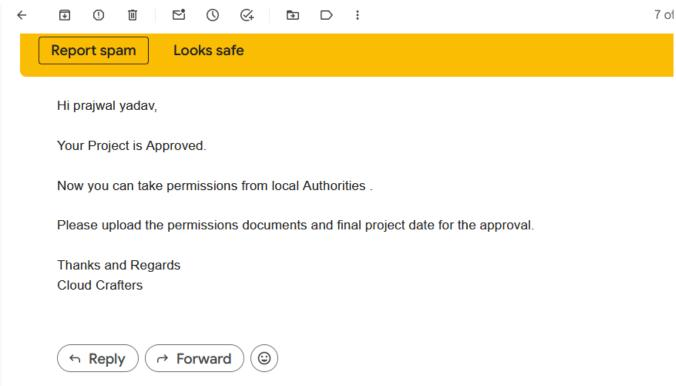


NGO will Receive a conformation mail about the event

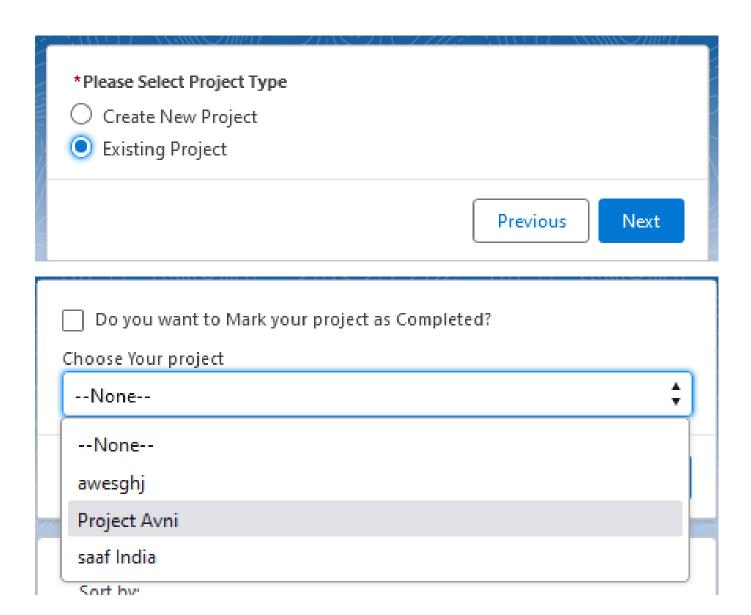
If the event is Rejected due to Wrong data which cannot be verified it is marked as Cancelled



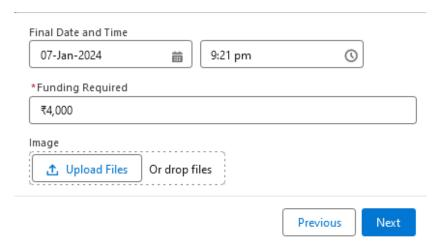




Now the NGO can upload Authority permission document like Society notice, municipal council permission and also confirm the event date



NGO has to select the project they want to update



NGO has to Upload all the permission documents here.

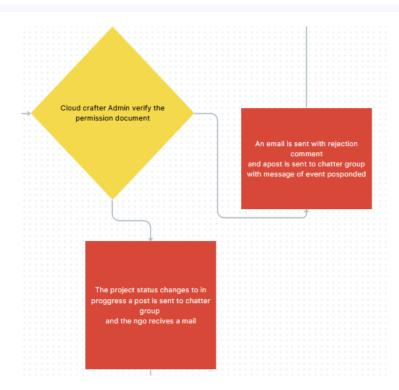
once the NGO summits the document it is further sent for Approval and NGO will Receive a mail

Hi,

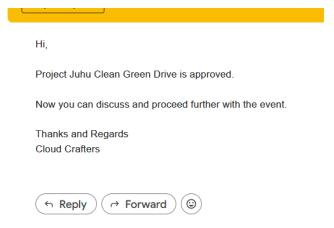
Your project Project Avni has been sent for second approval.

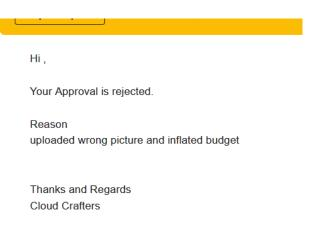
Thanks and Regards, Cloud Crafters





The mail sent to NGO will have Custom Comments From the Approver (Approved/Rejected)





In the Chatter Automated post will be Launched to the group interested for the project



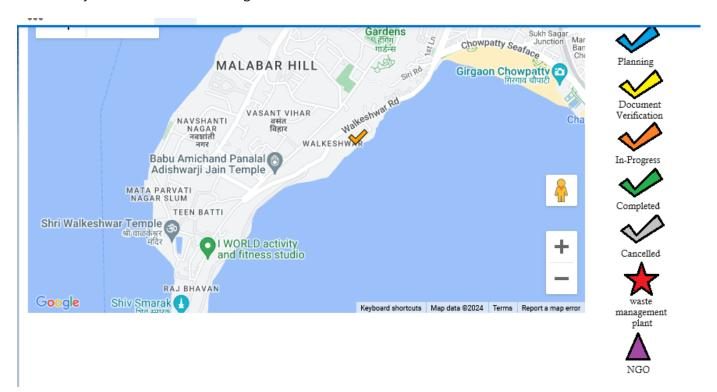
We are in planning stage now!

Exciting news! We are in the planning stages for a city cleaning initiative that promises to make a difference. Join us in creating a cleaner, more sustainable community. Stay tuned for details on the upcoming event data and time. Your participation can help us achieve our goal of fostering positive change.

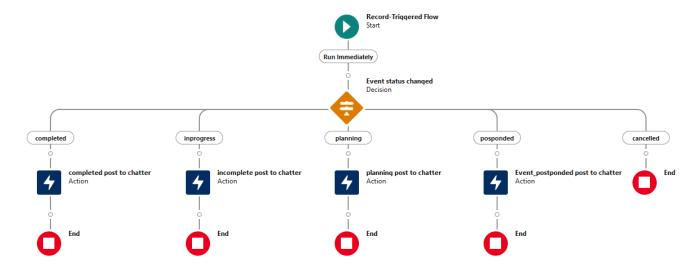
Please not that we are currently seeking legal permission, and once approved, we'll be ready to make it happen together!



And the Project will be marked as In-Progress

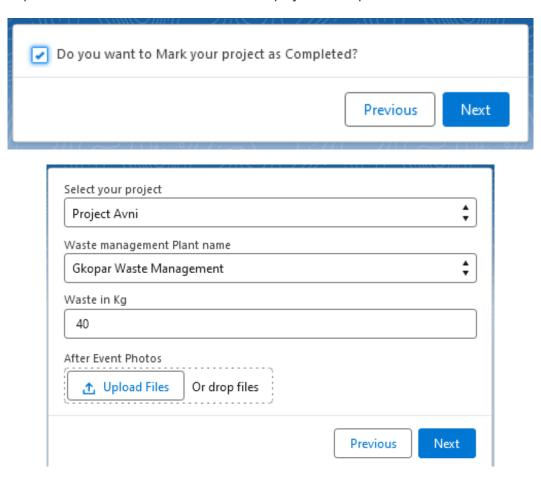


posting to the chatter Group is done by a Flow named: (EventStatus Post to Chatter)



this flow posts Message in the chatter group For different processes

once the Date is passed for the event The NGO can mark the project as completed



Fill the remaining Details ans save the project

now the event is marked as Completed on map and a chatter post is shared with the group with the event details





mumbai cleaning group — gautam mittal 4h ago



Congratulations to the dedicated group of individuals who took initiative and worked tirelessly to make this event success!

Your hard work and commitment to creating a cleaner and healthier environment for us all are truly commendable. Your efforts inspire positive change and exemplify the impact collective action can have on our community. Thank you for Making a Meaningful Difference!

With your Effort we were able to clean

Please provide your valuable feedback for better experience on below link

https://cloudcrafters3-dev-ed.develop.my.salesforce.com/survey/runtimeApp.app?invitationId=0Ki5j000000m1Ug&surveyName=cloudcrafters_user_survey&UUID=f49a3d53-2805-4c70-a720-affe0906e3c9

📠 Like

1 Kg of waste

Comment

Share

Seen by 1

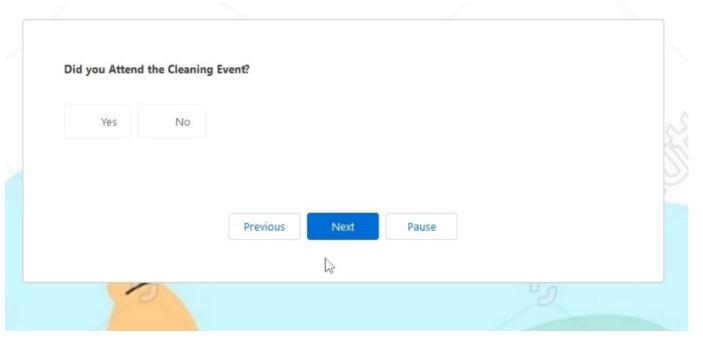
And a survey link is shared with the USER and NGO

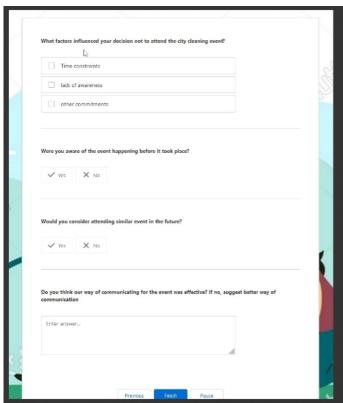
Welcome to Cloud-Crafters Survey

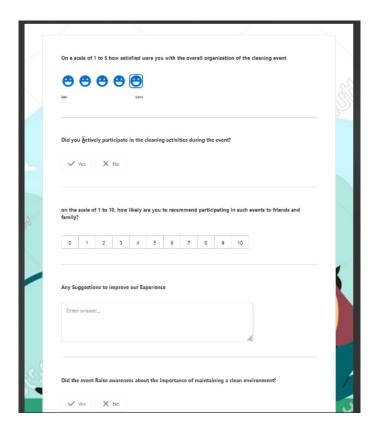
Join us in reflecting on our recent cleaning event! Share your insights and experiences by participating in this brief survey. your feedback will help us enhance future initiative and strengthen our commitment to create a cleaner, more sustainable community.

Thanks you for being a part of positive change!

Next







for our LWC code for Salesforce maps you can visit our Github page

<u>GitHub - GautamMittal/CloudCrafters</u>